
SURROUNDINGS

2024 SOURCE BOOK | VOL. 1



CULTURED s t o n e




REALIZED Front cover image: Designer mood board featuring COUNTRY LEDGESTONE in SKYLINE. Photo courtesy of Joanna McLennan (ig: @mabel_lake_house). Featured stone above: SCULPTED ASHLAR in GROUSE.



AWAKEN YOUR SURROUNDINGS™

No surroundings should go unshaped by **imagination** or untouched by **emotion**. Exceptional spaces not only satisfy our needs, they respond to our deepest desires. To this end, Cultured Stone[®] encourages all to dream, explore and ask: What **inspires** this vision? What **feeling** is called for? Which textures, shapes and hues are authentic to this creative concept? The answers will come with **discernment** — surely among them, the industry's finest architectural stone veneer, unsurpassed for aesthetics, quality and care. With its extraordinary possibilities and planet-sensitive production, Cultured Stone both elevates and cherishes our **surroundings**.



REALIZED 🔶

Aspen Homes (ig: @aspen_homes) selected SCULPTED ASHLAR in SILVER SHORE®.

The product colors you see are as accurate as current photography and printing techniques allow. We suggest you look at product samples before you select colors.

COLL ASH Cobbl Coral Europ Limes Sculpt

CUL Tenl Used Hand

IRR Anci Dres Old River Strea

LAR Cast Text

CONTENTS

ECTIONS	3
L A R	5
lefield [®]	7
Stone	8
bean Castle Stone	8
stone	9
ted Ashlar	10

LTURED	B R I C K [®]	11
nley Brick [™]		13
ed Brick		14

dmade	Brick 1	4

E G U L A R	. 15
ient Villa Ledgestone™	. 17
ssed Fieldstone	. 18
Country Fieldstone	. 19
r Rock	. 20
am Stone	. 20

RGE FORMAT	21
t-Fit [®]	23
tured Cast-Fit®	24

L E D G E	.25
Country Ledgestone	.27
Del Mare Ledgestone®	.30
Drystack Ledgestone Panel	.30
Hewn Stone [™]	. 31
Pro-Fit [®] Ledgestone	. 32
Pro-Fit® Alpine Ledgestone	. 33
Pro-Fit® Modera [™] Ledgestone	. 35
Pro-Fit [®] Terrain [™] Ledgestone	.36
Southern Ledgestone	. 37

TRIM	&	А	СC	ΕS	5 S	0	RI	ΙE	S	•••	•••	• • •	•••	•••	•••	• • •	•••	•••	• • •	•••	•••	• • •	•••	3	8
Archite	ectu	ral	Stor	ne 7	Fri	m																		3	g

menteetu			
Capstones	& Hearthstone	S	 ļ

R E S O U R C E S)
Coordinating Color Guide	1
Stone Veneer Dimensions44	4
Warranty/Installation/Maintenance/Technical Data	5
Protecting Our Surroundings40	5
From Coast to Coast (and everywhere in between)40	5
We Put Our Masters' Stamp on Every Stone	7
Share How You Put Our Stamp on Your Surroundings48	3





✦ REALIZED

Image at left: Barrington Homes selected COUNTRY LEDGESTONE in ECHO RIDGE® on an estate in Wexford, PA. Photo courtesy of Barrington Homes (ig: @barrington_homes).

Image at right: **HEWN STONE**™/Talus. Photo courtesy of Hearth and Home Distributors of Utah (ig: @hearthandhomestone).

Explore our curated series of profiles and textures assembled into cohesive visual collections. Transcending styles, they provide inspiration for any application.



ASHLAR

REALIZED 🔶

Murray Franklyn Homes using COBBLEFIELD® ir ECHO RIDGE® Photo courtes of Murray Franklyn Homes (ie: @murrayfranklynhomes





ASHLAR COBBLEFIELD®

Cobblefield is designed to emulate the architecture of rural 19th-century America. Its rugged refinement makes it equally at home in residential or commercial settings.

HEIGHT	LENGTH	THICKNESS	CORNER RETURNS
2" - 8"	4" - 20"	1" - 2 %"	3" - 12"



CHARDONNAY COBBLEFIELD 1/2" mortar joints




SAN FRANCISCO COBBLEFIELD 1/2" mortar joints



HEIGHT 4" - 12"







ECHO RIDGE[®] COBBLEFIELD 1/2" mortar joints



GRAY COBBLEFIELD 1/2" mortar joints



TEXAS CREAM COBBLEFIELD 1/2" mortar joints

ASHLAR STONE

European Castle Stone embodies the stateliness and class of old-world stone work. Patented interlocking mortar grooves create a groutless appearance for elegant interiors and exteriors.

HEIGHT	LENGTH	THICKNESS	CORNER RETURNS
2" - 12"	4" - 16"	1 3%" - 1 5%"	4" - 12"

CORAL STONE

Coral Stone is designed with minimalist fossil patterns and underscores contemporary design beautifully. It works as a refreshing ashlar or repeating pattern in residential or commercial settings.

LENGTH	THICKNESS	CORNER RETURNS
4" - 16"	1" - 1 ¼"	2 1⁄2" - 8 1⁄2"



FOSSIL REEF CORAL STONE 1/2" mortar joints

EUROPEAN CASTLE



BUCKS COUNTY EUROPEAN CASTLE STONE Tight-fitted mortar joints



CHARDONNAY EUROPEAN CASTLE STONE Tight-fitted mortar joints

ASHLAR LIMESTONE

Molded from limestone quarried in the upper Midwest, Limestone's hand-split surface speaks to robust durability and lasting appeal.

HEIGHT	LENGTH	THICKNESS	CORNER RETURNS
1 ¼" - 6"	4" - 16 ¾"	1 1⁄2" - 2 5⁄8"	4" - 11"



REALIZED 🔶

This Southern Living Idea House project uses LIMESTONE in GOLDEN BUCKEYE for an outdoor oasis in Greater Louisville, KY. Photo courtesy of Southern Living and Laurey Glenn (ig: @southernlivingmag).



BUCKS COUNTY LIMESTONE 1/2" mortar joints



CHARDONNAY LIMESTONE 1/2" mortar joints



GOLDEN BUCKEYE LIMESTONE 1/2" mortar joints

ASHLAR

choice for sleeker spaces.

HEIGHT ____ 2 ¼" - 7 ¾" 5



1/2" mortar joints

SCULPTED ASHLAR

Sculpted Ashlar is the modern touch on classic charm. Mixed stone sizes bring natural warmth to interiors and exteriors, while precise lines keep it an appropriate

LENGTH	THICKNESS	CORNER RETURNS
5 ½" – 20 ½"	1" - 2"	4", 7", 10"



FERROUS SCULPTED ASHLAR 1/2" mortar joints



GROUSE[®] SCULPTED ASHLAR 1/2" mortar joints



ECHO RIDGE[®] SCULPTED ASHLAR



SILVER SHORE® SCULPTED ASHLAR 1/2" mortar joints



SCULPTED ASHLAR / Silver Shore®



CULTURED BRICK TENLEY BRICK

Explore unique bond and patterning options with this clean-cut linear brick. Slender lengths and natural textural details with defined edges draw attention to the horizontal and vertical layout of each wall.

HEIGHT	LENGTH	THICKNESS	CORNER RETURNS
2.5"	10.5"	1"	5.25", 10.5"




KULLEN™ 1/2" mortar joints

1/2" mortar joints



LOFTEN™ 1/2" mortar joints





WILDON™ 1/2" mortar joints







to a multitude of projects.

HEIGHT	LE
2 ¾" - 2 %"	7

CULTURED BRICK BRICK

or industrial and modern.

HEIGHT LE 2 ¾" 83

USED BRICK

Used Brick embodies the classic charm of New England brickwork. Add industrial energy or charming warmth

LENGTH	THICKNESS	CORNER RETURNS
7 %" - 8 %"	3⁄4"	4", 8"

HANDMADE

The look is inspired by the warmth of old brick structures from the American East Coast. Depending on your color and design choices, this brick can be warm and charming

LENGTH	THICKNESS	CORNER RETURNS
8 ³/16"	3⁄4"	3 %", 8 ¼"



ANTIQUE RED USED BRICK 1/2" mortar joints



HIGH DESERT USED BRICK 1/2" mortar joints



CANVAS[™] HANDMADE BRICK 1/2" mortar joints



MOROCCAN SAND HANDMADE BRICK 1/2" mortar joints



CARBON HANDMADE BRICK 1/2" mortar joints



TITANIUM[™] HANDMADE BRICK 1/2" mortar joints

IRREGULAR

LD COUNTRY FIELDSTONE / Fcho Ride



IRREGULAR ANCIENT VILLA L E D G E S T O N E[™]

A blend of regular and irregular shapes, Ancient Villa Ledgestone is the epitome of rustic charm. Add Mediterranean allure to interiors and outdoor structures with large, patchwork stone design.

HEIGHT	LENGTH	THICKNESS	CORNER RETURNS
2" - 12"	5" - 16"	1 ¼" – 1 ¾"	4" - 12"





HEIGHT LEI 2 1/2" - 14" 4"

✦ REALIZED

RDstudio, inc. selected **DRESSED FIELDSTONE**







PALISADES ANCIENT VILLA LEDGESTONE 1/2" mortar joints



SEVILLA[™] ANCIENT VILLA LEDGESTONE 1/2" mortar joints

DRESSED FIELDSTONE

The rugged look of Dressed Fieldstone complements any natural environment. Its rich texture and range of color enhance a multitude of architectural designs.

LENGTH	THICKNESS	CORNER RETURNS
4" - 22"	1 ¼" - 2 %"	4" - 12"



ASPEN DRESSED FIELDSTONE 1/2" mortar joints




CHARDONNAY DRESSED FIELDSTONE 1/2" mortar joints



BUCKS COUNTY DRESSED FIELDSTONE 1/2" mortar joints



ECHO RIDGE[®] DRESSED FIELDSTONE 1/2" mortar joints







SEVILLA[™] DRESSED FIELDSTONE 1/2" mortar joints

IRREGULAR OLDCOUNTRY FIELDSTONE

Old Country Fieldstone brings country charm to the 21st century. Highly versatile, it's a great choice for looks ranging from over-grouted rural Tuscan to tight-fitted formal finishes.

HEIGHT	LENGTH	THICKNESS	CORNER RETURNS
1 1⁄2" - 10"	4" - 16 ½"	1" - 2 %"	4" - 12"

OLD COUNTRY FIELDSTONE / Echo Ridge®





CHARDONNAY OLD COUNTRY FIELDSTONE 1/2" mortar joints



ECHO RIDGE[®] OLD COUNTRY FIELDSTONE 1/2" mortar joints

IRREGULAR

HEIGHT LE 2" - 14" 2"

IRREGULAR

HEIGHT LE 2" – 12" 2"


RIVER ROCK

River Rock has the ancient appeal of stones shaped by the tumbling waters of northern riverbeds. Comfortable and timeless, its organic flow lends itself to naturally inspired projects.

LENGTH	THICKNESS	CORNER RETURNS
2" - 14"	1" – 2 %"	3" - 12"



EARTH BLEND RIVER ROCK 1/2" mortar joints



LAKESHORE RIVER ROCK 1/2" mortar joints




LAKE TAHOE RIVER ROCK 1/2" mortar joints

STREAM STONE

Stream Stone's rounded, organic rocks in mixed sizes bring a riverbed effect seamlessly to exteriors and accent walls. Make a big impact with this natural look.

ENGTH	THICKNESS	CORNER RETURNS
2" – 12"	1 ½" - 3 ½"	4" - 9 ¼"



SPRING STREAM STONE 1/2" mortar joints



SUMMER STREAM STONE Tight-fitted mortar joints

REALIZED 🔶

This Old House 2021 Idea House featuring CAST FIT® in CARBON. Photo courtesy of Amy Matthews



LARGE FORMAT CAST-FIT®

Cast-Fit brings understated European luxe to modern design. Muted colors make this a sophisticated choice for commercial and residential projects.

SIZE	HEIGHT	LENGTH	THICKNESS	CORNER RETURNS
8" × 16"	7 %"	15 %"	1 1⁄2"	3 %", 9 1⁄8"
12" × 24"	11 5%"	23 %"	1 1⁄2"	3 %", 11 %"



CAST FIT / Parchment™



CARBON CAST-FIT 1/2" mortar joints



FRENCH GRAY[™] CAST-FIT 1/2" mortar joints



PARCHMENT[™] CAST-FIT 1/2" mortar joints

LARGE FORMAT TEXTURED CAST-FIT®

subtle weathered touch.

SIZE HEIGH 12"×24" 11 %"

Textured Cast-Fit is a large-format profile full of visual and tactile appeal. It combines soft undertones with a

БНТ	LENGTH	THICKNESS	CORNER RETURNS
	23 5%"	1 1⁄2"	3 %", 11 %"



STANHOPE[™] TEXTURED CAST-FIT



COUNTRY LEDGESTONE

Country Ledgestone is easy to install and offers an extensive color palette that helps differentiate one ledgestone from another.

HEIGHT	LENGTH	THICKNESS	CORNER RETURNS
1 1⁄2" – 6 1⁄2"	4 ¼" - 22"	1 1⁄8" – 2 ¾"	4" - 12"



ASHFALL COUNTRY LEDGESTONE Tight-fitted mortar joints



BUCKS COUNTY COUNTRY LEDGESTONE Tight-fitted mortar joints



ASPEN COUNTRY LEDGESTONE Tight-fitted mortar joints




CARAMEL COUNTRY LEDGESTONE 1/2" mortar joints



BLACK RUNDLE COUNTRY LEDGESTONE Tight-fitted mortar joints



CHARDONNAY COUNTRY LEDGESTONE Tight-fitted mortar joints





ECHO RIDGE[®] COUNTRY LEDGESTONE Tight-fitted mortar joints



GRAND MESA COUNTRY LEDGESTONE 1/2" mortar joints





GUNNISON[™] COUNTRY LEDGESTONE 1/2" mortar joints



SEVILLA[™] COUNTRY LEDGESTONE Tight-fitted mortar joints



WHEATON[™] COUNTRY LEDGESTONE 1/2" mortar joints



HUDSON BAY[®] COUNTRY LEDGESTONE Tight-fitted mortar joints



SKYLINE COUNTRY LEDGESTONE Tight-fitted mortar joints



WHITE OAK COUNTRY LEDGESTONE 1/2" mortar joints



MOJAVE COUNTRY LEDGESTONE Tight-fitted mortar joints



UMBER CREEK COUNTRY LEDGESTONE 1/2" mortar joints



WOLF CREEK[®] COUNTRY LEDGESTONE Tight-fitted mortar joints

to any project.

HEIGHT - I 1" - 9 ¼" 4 3



HEIGHT	l
6"	4

DEL MARE LEDGESTONE®

Timeless Del Mare Ledgestone is inspired by architecture found in the Mediterranean and along the coasts of the Pacific Islands. Use its varying textures to add interest

ENGTH	THICKNESS	CORNER RETURNS
ŀ½" − 16"	3⁄4" - 1 3⁄4"	4" - 12"



BLACK ISLE™ DEL MARE LEDGESTONE Tight-fitted mortar joints



BURNT OCHRE DEL MARE LEDGESTONE 1/2" mortar joints



PALERMO DEL MARE LEDGESTONE 1/2" mortar joints

DRYSTACK

The texture and variation of Drystack Ledgestone Panel capture both light and shadow, and its rustic color palette blends well with contemporary roofing and wall finishes. A panelized system features multiple stones that come in carefully selected, preshaped incremental sizes to accommodate tight-fitted installation.


LENGTH	THICKNESS	CORNER RETURN
20", 24"	1" - 2 ½"	4 ¼", 8 ¼", 12 ¼"



HIGH PLAINS[™] DRYSTACK LEDGESTONE PANEL



MELROSE[™] DRYSTACK LEDGESTONE PANEL



RUBICON[™] DRYSTACK LEDGESTONE PANEL

HEWN STONE[™]

Hewn Stone brings the chic solemnity of castle-work to modern architecture with rough textures and smooth colors. Inspirational patterns and five unique sizes offer ultimate customization in design.

PLEASE NOTE: EACH SIZE IS SOLD SEPARATELY. MULTIPLE SIZES ARE SHOWN.

SIZE	HEIGHT	LENGTH	THICKNESS	CORNER RETURNS
308	3"	8"	1 1⁄2"	3", 7"
314	3"	14"	1 1⁄2"	3", 7"
514	5"	14"	1 1⁄2"	3", 10"
522	5"	22"	1 1⁄2"	3", 10"
822	8"	22"	1 1⁄2"	3", 10"



FOUNDATION HEWN STONE Tight-fitted mortar joints



SPAN HEWN STONE Tight-fitted mortar joints



✦ REALIZED

Unique Home Concepts (ig: @unique_home_concepts) selected **HEWN STONE™** in **SPAN** for the Grand Prairie Dream Home Lottery project in Alberta, Canada. Photo courtesy of CSI-All Things Stone (ig: @csi_allthingsstone).

Pro-Fit Ledgestone is refined and easy to use, with clean colors that accent a multitude of design choices. Made up of textured pieces of the same height, it is ideal for tight fits and intricate constructions.

HEIGHT 4"

✦ REALIZED

J. Patrick Homes (ig: jpatrickhomes).





ARCTIC HEWN STONE Tight-fitted mortar joints



TALUS HEWN STONE Tight-fitted mortar joints

PRO-FIT® LEDGESTONE

LENGTH	THICKNESS	CORNER RETURNS
3", 12", 20"	1⁄2" - 1 1⁄2"	4", 8", 12"



GRAY PRO-FIT LEDGESTONE Tight-fitted mortar joints



PLATINUM PRO-FIT LEDGESTONE Tight-fitted mortar joints



MOJAVE PRO-FIT LEDGESTONE Tight-fitted mortar joints



SHALE PRO-FIT LEDGESTONE Tight-fitted mortar joints





SOUTHWEST BLEND PRO-FIT LEDGESTONE Tight-fitted mortar joints

J. Patrick Homes selected **PRO-FIT**® LEDGESTONE in SOUTHWEST BLEND in Houston, TX. Photo courtesy of

PRO-FIT® ALPINE LEDGESTONE

Pro-Fit Alpine Ledgestone is a sleek and impactful answer for a modern outdoor look that works indoors as well. Reminiscent of Northern ski lodges, it is easy to install and precisely textured.

HEIGHT	LENGTH	THICKNESS	CORNER RETURNS
4"	8", 12", 20"	3⁄4" – 2 1⁄4"	4", 8", 12"





Tight-fitted mortar joints



Tight-fitted mortar joints



Tight-fitted mortar joints

REALIZED 🔶

Ryan Young Interiors (ig: @ryidesign) selected **PRO-FIT® ALPINE LEDGESTONE** in **WINTERHAVEN™** for the Regency Creekside Meadows Clubhouse in Bath, PA. Photo courtesy of Taylor Photo.



BLACK MOUNTAIN® PRO-FIT ALPINE LEDGESTONE



DARK RIDGE[™] PRO-FIT ALPINE LEDGESTONE Tight-fitted mortar joints



SUMMIT PEAK PRO-FIT ALPINE LEDGESTONE Tight-fitted mortar joints

BLACK RUNDLE PRO-FIT ALPINE LEDGESTONE



ECHO RIDGE[®] PRO-FIT ALPINE LEDGESTONE Tight-fitted mortar joints



UMBER CREEK PRO-FIT ALPINE LEDGESTONE Tight-fitted mortar joints



CHARDONNAY PRO-FIT ALPINE LEDGESTONE



PHEASANT PRO-FIT ALPINE LEDGESTONE Tight-fitted mortar joints



WINTERHAVEN[™] PRO-FIT ALPINE LEDGESTONE Tight-fitted mortar joints



PRO-FIT® $MODERA^{M}$ LEDGESTONE

Pro-Fit Modera Ledgestone is classic contemporary. Create a tailored look with easily installed, meticulously bundled modular components of equal height.

HEIGHT	LENGTH	THICKNESS	CORNER RETURNS
4"	8", 12", 20"	3⁄4", 1 1⁄4", 1 3⁄4"	4", 8", 12"

REALIZED 🔶

Todd Peddicord Designs (ig: @toddpeddicorddesigns) selected **PRO-FIT[®] MODERA[™] LEDGESTONE** in **CARBON** for "The Instagram Project" in Lincoln, CA. Photo courtesy of Trevor Jobson.





CARBON PRO-FIT MODERA LEDGESTONE Tight-fitted mortar joints



INTAGLIO PRO-FIT MODERA LEDGESTONE Tight-fitted mortar joints



VELLUM PRO-FIT MODERA LEDGESTONE Tight-fitted mortar joints

Pro-Fit Terrain Ledgestone is a modern-inclined, clean design that adds sleek, textural interest to any project. The slim, equal-height pieces are expertly bundled by our masons to ensure ease of use.

HEIGHT 1"



Tight-fitted mortar joints

PRO-FIT® TERRAIN™ LEDGESTONE

LENGTH	THICKNESS	CORNER RETURNS
8", 12", 20"	3⁄4", 1 1⁄4", 1 3⁄4"	4", 8", 12"



ARCTIC PRO-FIT TERRAIN LEDGESTONE Tight-fitted mortar joints




ETHOS PRO-FIT TERRAIN LEDGESTONE Tight-fitted mortar joints



ARCADIA PRO-FIT TERRAIN LEDGESTONE



TREK PRO-FIT TERRAIN LEDGESTONE Tight-fitted mortar joints



✦ REALIZED

Unique Home Concepts (ig: @unique_home_concepts) selected **PRO-FIT® TERRAIN™ LEDGESTONE** in **ARCADIA** for the Grand Prairie Dream Home Lottery project in Alberta, Canada. Photo courtesy of CSI-All Things Stone (ig: @csi_allthingsstone).

SOUTHERN LEDGESTONE

Southern Ledgestone offers a rugged and informal appeal with its rough texture and decided irregularity. Tight-fitted or mortared, Southern Ledgestone can be used to achieve a number of unique treatments.



ASPEN SOUTHERN LEDGESTONE 1/2" mortar joints



ECHO RIDGE[®] SOUTHERN LEDGESTONE Tight-fitted mortar joints

HEIGHT	LENGTH	THICKNESS	CORNER RETURNS
1⁄2" - 6"	4" - 20"	1" - 2 %"	4" - 12"

✦ REALIZED

Barrington Homes selected **SOUTHERN LEDGESTONE** in **BUCKS COUNTY** for Langdon Farms in Gibsonia, PA. Photo courtesy of Barrington Homes (ig: @barrington_homes).





BUCKS COUNTY SOUTHERN LEDGESTONE Tight-fitted mortar joints



GRAY SOUTHERN LEDGESTONE 1/2" mortar joints



CHARDONNAY SOUTHERN LEDGESTONE Tight-fitted mortar joints



WOLF CREEK[®] SOUTHERN LEDGESTONE Tight-fitted mortar joints

A(L + SS)

Cultured Transitions," the new home for our ever-evolving collection of unique trim and accessories, adds even more beauty and functionality to the home or business. Everything you need to complete each project is in one convenient collection. From unique capstones and trim to elegant electrical boxes, our selection of timeless accents will add both style and protection to any commercial or residential façade.

COBBLEFIELD[®] / Echo Ridge[®] **KEYSTONE** / Gray

TRIM & ACCESSORIES ARCHITECTURAL STONE TRIM, CAPSTONES & HEARTHSTONES

ELECTRICAL BOX, TRIM & CAPSTONE COLORS



CAST-FIT WATERTABLE/SILL COLORS





ELECTRICAL BOX: LARGE LIGHT FIXTURE Gray (shown), Nightfall™, Sable, Taupe 9 ½" × 15" × 1 ¾"

ELECTRICAL BOX: STANDARD LIGHT FIXTURE Gray, Nightfall, Sable (shown), Taupe 8"×10"×1 ¾"

ELECTRICAL BOX: SINGLE RECEPTACLE Gray, Nightfall, Sable,

Taupe (shown)

6"×8"×1 ¾"



KEYSTONE Champagne, Gray, Nightfall, Sable, Taupe (shown) 5 ½" × 8" × 10" × 1 %"



TRIM STONE Champagne, Gray (shown), Nightfall, Sable, Taupe 6"×8"×1 %"



TUSCAN LINTEL Champagne, Gray, Nightfall, Sable (shown), Taupe 6"×22"×25%"



WATERTABLE/SILL Champagne, Gray, Nightfall, Sable (shown), Taupe 2 ½" × 18" × 3"



CAST-FIT[®] WATERTABLE/SILL Carbon (shown), French Gray™, Intaglio, Parchment™, Vellum 2 ½" × 18" × 3"

HEARTHSTONE COLORS



Dimensions listed are nominal. Please check the actual product size to ensure the right fit for your application. *Note: Flat Textured Capstones can be used for fireplace hearths. Hearthstones are not suitable for foot traffic.



FLAGSTONE PIER CAP Champagne (shown), Gray, Nightfall, Sable, Taupe 24" × 24", 32" × 32" 2 1⁄2" – 4 1⁄2" thickness at peak FLAT TEXTURED CAPSTONES* Champagne, Gray (shown), Nightfall, Sable, Taupe 10"×20", 12"×20" 2" thickness



FLAGSTONE SLOPED WALL CAP Champagne, Gray, Nightfall, Sable (shown), Taupe 12" × 20", 16" × 20" 2" – 2 ¾" thickness at peak



HEARTHSTONE Blond, Chardonnay (shown), Cream, Gray, Marsh, Nightfall, Sable 19"×20"×1 ¾"

Whatever your goals, Cultured Stone is determined to equip you with the resources necessary to achieve your vision.



REALIZED 🔶

3rd Generation Homes selected **COUNTRY LEDGESTONE** in ECHO RIDGE[®] in Kelowna, BC. Photo courtesy of CSI-All Things Stone (ig: @csi_allthingsstone).

RESOURCES COORDINATING COLOR GUIDE

We've designed our Cultured Transitions[™] architectural accents to complement our textures and colors beautifully. Use this chart as a guide to selecting the architectural accents that best harmonize with the Cultured Stone veneer products you have chosen.

	TRIMS – PAGE 39	HEARTHSTONES - PAGE 39	PAGE #
ASHLAR			5-10
COBBLEFIELD®			7
CHARDONNAY	FRENCH GRAY™, TAUPE	CHARDONNAY, MARSH	7
ECHO RIDGE®	CARBON, GRAY, INTAGLIO, NIGHTFALL™	GRAY, NIGHTFALL	7
GRAY	GRAY, INTAGLIO	GRAY	7
SAN FRANCISCO	FRENCH GRAY, GRAY, NIGHTFALL, TAUPE	GRAY, NIGHTFALL	7
TEXAS CREAM	CHAMPAGNE, PARCHMENT™	CREAM	7
CORAL STONE			
FOSSIL REEF	CHAMPAGNE, PARCHMENT	CREAM	8
EUROPEAN CASTLE ST			
BUCKS COUNTY	FRENCH GRAY, GRAY, TAUPE	GRAY, MARSH	8
CHARDONNAY	FRENCH GRAY, TAUPE	CHARDONNAY, MARSH	8
LIMESTONE			
BUCKS COUNTY	FRENCH GRAY, GRAY, TAUPE	GRAY, MARSH	9
CHARDONNAY	FRENCH GRAY, TAUPE	CHARDONNAY, MARSH	9
GOLDEN BUCKEYE	TAUPE	MARSH	9

	TRIMS - PAGE 39 HEARTHSTONES - PAGE 39		PAGE #
ASHLAR			5-10
SCULPTED ASHLAR			10
ECHO RIDGE	CARBON, GRAY, INTAGLIO, NIGHTFALL	GRAY, NIGHTFALL	10
FERROUS	CARBON, NIGHTFALL, SABLE	NIGHTFALL, SABLE	10
GROUSE®	CHAMPAGNE, VELLUM, TAUPE, FRENCH GRAY	CREAM, MARSH	10
SILVER SHORE®	CHAMPAGNE, VELLUM	CREAM	10
CULTURED BRICK®			11-14
TENLEY BRICK™			13
KULLEN™	CARBON, GRAY	GRAY	13
LOFTEN™	CHAMPAGNE, VELLUM	CREAM	13
NORI™	GRAY, NIGHTFALL	GRAY, NIGHTFALL	13
WILDON™	INTAGLIO, GRAY	GRAY	13
USED BRICK			
ANTIQUE RED	FRENCH GRAY, TAUPE	CHARDONNAY, MARSH	14
HIGH DESERT	FRENCH GRAY, TAUPE	CHARDONNAY, MARSH	14
HANDMADE BRICK			
CANVAS™	FRENCH GRAY, TAUPE	CHARDONNAY, MARSH	14
CARBON	CARBON, GRAY, INTAGLIO	GRAY	14
MOROCCAN SAND	FRENCH GRAY, TAUPE	CHARDONNAY, MARSH	14
TITANIUM™	FRENCH GRAY, TAUPE	CHARDONNAY, MARSH	14
IRREGULAR			15-20
ANCIENT VILLA LEDGE	STONE™		17
PALISADES	CARBON, FRENCH GRAY, GRAY, SABLE, TAUPE	GRAY, MARSH, SABLE	17
SEVILLA™	FRENCH GRAY, SABLE, TAUPE	CHARDONNAY, MARSH, SABLE	17
DRESSED FIELDSTONE			
ASPEN	FRENCH GRAY, TAUPE	GRAY, MARSH	18
BUCKS COUNTY	FRENCH GRAY, GRAY, TAUPE	GRAY, MARSH	18
CHARDONNAY	FRENCH GRAY, TAUPE	CHARDONNAY, MARSH	18
ECHO RIDGE	CARBON, GRAY, INTAGLIO, NIGHTFALL	GRAY, NIGHTFALL	18
SEVILLA	FRENCH GRAY, SABLE, TAUPE	CHARDONNAY, MARSH, SABLE	18

IRREGULAR

CHARDONNAY

ECHO RIDGE

RIVER ROCK

EARTH BLEND

LAKESHORE

LAKE TAHOE

SPRING

SUMMER

LARGE FOR

CAST-FIT®

CARBON

FRENCH GRAY

TEXTURED CAS

STANHOPE™

LEDGE

ASHFALL

ASPEN

BLACK RUNDLE

BUCKS COUNTY

CARAMEL

CHARDONNAY

ECHO RIDGE

GRAND MESA

GUNNISON™

HUDSON BAY®

	TRIMS – PAGE 39	HEARTHSTONES – PAGE 39	PAGE #
			15-20
FIELDST	ONE		19
	FRENCH GRAY, TAUPE	CHARDONNAY, MARSH	19
	CARBON, GRAY, INTAGLIO, NIGHTFALL	GRAY, NIGHTFALL	19
	TAUPE	BLOND, MARSH	20
	TAUPE	BLOND, CREAM, MARSH	20
	GRAY, TAUPE	GRAY	20
	GRAY, TAUPE	GRAY, MARSH	20
	CHAMPAGNE, TAUPE	BLOND, MARSH	20
ЛАТ			21-24
	CARBON, GRAY, INTAGLIO	GRAY	23
	FRENCH GRAY, TAUPE	MARSH	23
	CHAMPAGNE, PARCHMENT	CREAM	23
	GRAY, FRENCH GRAY, SABLE	GRAY, SABLE	24
			25-37
GESTONI	E		27-29
	FRENCH GRAY, GRAY, INTAGLIO, TAUPE	GRAY, MARSH	27
	FRENCH GRAY, TAUPE	GRAY, MARSH	27
	GRAY, NIGHTFALL	GRAY, NIGHTFALL	27
(FRENCH GRAY, GRAY, TAUPE	GRAY, MARSH	27
	FRENCH GRAY, TAUPE	BLOND, MARSH	27
	FRENCH GRAY, TAUPE	CHARDONNAY, MARSH	27
	CARBON, GRAY, INTAGLIO, NIGHTFALL	GRAY, NIGHTFALL	28
	TAUPE	MARSH	28
	GRAY, NIGHTFALL	GRAY, NIGHTFALL	29
	FRENCH GRAY, SABLE, TAUPE	CHARDONNAY, MARSH, SABLE	29

	TRIMS - PAGE 39 HEARTHSTONES - PAGE 39		PAGE #
LEDGE			25-37
COUNTRY LEDGESTON	E		27-29
MOJAVE	FRENCH GRAY, TAUPE	BLOND, MARSH	29
SEVILLA	FRENCH GRAY, SABLE, TAUPE	CHARDONNAY, MARSH, SABLE	29
SKYLINE	FRENCH GRAY, GRAY, INTAGLIO, TAUPE	GRAY, MARSH	29
UMBER CREEK	FRENCH GRAY, NIGHTFALL, SABLE, TAUPE	MARSH, NIGHTFALL, SABLE	29
WHEATON™	CHAMPAGNE, PARCHMENT	CREAM	29
WHITE OAK	CHAMPAGNE, PARCHMENT	CREAM	29
WOLF CREEK®	FRENCH GRAY, NIGHTFALL, MARSH, NIGHTFALL, SABLE SABLE, TAUPE		29
DEL MARE LEDGESTON			30
BLACK ISLE™	NIGHTFALL	GRAY, NIGHTFALL	30
BURNT OCHRE	FRENCH GRAY, SABLE, TAUPE	BLOND, MARSH, SABLE	30
PALERMO	FRENCH GRAY, SABLE, TAUPE	BLOND, MARSH, SABLE	30
DRYSTACK LEDGESTO			30
HIGH PLAINS™	CHAMPAGNE, PARCHMENT	CREAM	30
MELROSE™	CHAMPAGNE, PARCHMENT, TAUPE	CREAM	30
RUBICON™	GRAY, NIGHTFALL GRAY, NIGHTFALL		30
HEWN STONE™			31
ARCTIC	CHAMPAGNE	CREAM	31
FOUNDATION	VELLUM	CREAM	31
SPAN	CARBON, FRENCH GRAY	GRAY	31
TALUS	CARBON, INTAGLIO, VELLUM	CREAM, MARSH	31

Continued

	TRIMS - PAGE 39	HEARTHSTONES - PAGE 39	PAGE #
LEDGE			25-37
PRO-FIT® LEDGESTON	E		
GRAY	GRAY, INTAGLIO GRAY		32
MOJAVE	FRENCH GRAY™, TAUPE	BLOND, MARSH	32
PLATINUM	CHAMPAGNE, GRAY, PARCHMENT™	CREAM, GRAY	32
SHALE	FRENCH GRAY, GRAY, INTAGLIO, TAUPE	GRAY, MARSH	32
SOUTHWEST BLEND	CHAMPAGNE, PARCHMENT	CREAM, BLOND	32
PRO-FIT ALPINE LEDG			
BLACK MOUNTAIN®	GRAY, INTAGLIO, NIGHTFALL™	GRAY, NIGHTFALL	34
BLACK RUNDLE	GRAY, NIGHTFALL	GRAY, NIGHTFALL	34
CHARDONNAY	FRENCH GRAY, TAUPE	CHARDONNAY, MARSH	34
DARK RIDGE™	GRAY, NIGHTFALL	GRAY, NIGHTFALL GRAY, NIGHTFALL	
ECHO RIDGE®	CARBON, GRAY, INTAGLIO, NIGHTFALL	GRAY, NIGHTFALL	34
PHEASANT	CARBON, GRAY GRAY		34
SUMMIT PEAK	FRENCH GRAY, TAUPE, VELLUM	GRAY, MARSH	34
UMBER CREEK	FRENCH GRAY, NIGHTFALL, MARSH, NIGHTFALL, SABLE SABLE, TAUPE		34
WINTERHAVEN™	CHAMPAGNE, PARCHMENT, CREAM VELLUM		34
PRO-FIT MODERA™ LE			
CARBON	CARBON GRAY, NIGHTFALL		35
INTAGLIO	INTAGLIO GRAY, MARSH		35
VELLUM	VELLUM CREAM		35
PRO-FIT TERRAIN™ LEDGESTONE			
ARCADIA	CARBON, GRAY	GRAY	36
ARCTIC	CHAMPAGNE	CREAM	36
ETHOS	INTAGLIO CREAM, MARSH		36
TREK	NIGHTFALL	LL NIGHTFALL	

	TRIMS - PAGE 39	HEARTHSTONES - PAGE 39	PAGE #
LEDGE			25-37
SOUTHERN LEDGESTO			
ASPEN	FRENCH GRAY, TAUPE	GRAY, MARSH	37
BUCKS COUNTY	FRENCH GRAY, GRAY, TAUPE	GRAY, MARSH	37
CHARDONNAY	FRENCH GRAY, TAUPE	CHARDONNAY, MARSH	37
ECHO RIDGE	CARBON, GRAY, INTAGLIO, NIGHTFALL	GRAY, NIGHTFALL	37
GRAY	GRAY, INTAGLIO	GRAY	37
WOLF CREEK®	FRENCH GRAY, NIGHTFALL , SABLE, TAUPE	MARSH, NIGHTFALL, SABLE	37



RESOURCES STONE VENEER $\mathsf{D}\mathsf{I}\mathsf{M}\mathsf{E}\mathsf{N}\mathsf{S}\mathsf{I}\mathsf{O}\mathsf{N}\mathsf{S}^*$

ASHLAR

COBBLEFIELD®

CORAL STONE

EUROPEAN CAST STONE

LIMESTONE

SCULPTED ASHL

CULTURED E

TENLEY BRICK™

USED BRICK

HANDMADE BRIC

IRREGULAR

ANCIENT VILLA LEDGESTONE™

DRESSED FIELDST

OLD COUNTRY FIELDSTONE

RIVER ROCK

STREAM STONE

REALIZED 🔶

Designer mood board featuring **COUNTRY LEDGESTONE** in **SKYLINE**. Photo courtesy of Joanna McLennan (ig: @mabel_lake_house).

*These are all nominal dimensions and ranges. Actual dimensions may vary.

	HEIGHT	LENGTH	THICKNESS	CORNER RETURNS	PAGE #
					5-10
	2" - 8"	4" - 20"	1" - 2 %"	3" - 12"	7
	4" - 12"	4" - 16"	1" - 1 ¼"	2 ½" - 8 ½"	8
STLE	2" - 12"	4" - 16"	1 %" - 1 %"	4" - 12"	8
	1 ¼" - 6"	4" - 16¾"	1 ½" - 2 %"	4" - 11"	9
ILAR	2 ¼" - 7 ¾"	5 1⁄2" - 20 1⁄2"	1" - 2"	4", 7", 10"	10
BRICK®					11-14
И	2 1⁄2"	10 ½"	1"	5 ¼", 10 ½"	13
	2 %" - 2 %"	7 %" - 8 %"	3⁄4"	4", 8"	14
ICK	2 ¾"	8 ³ / ₁₆ "	3/4"	3 %", 8 ¼"	14
					15-20
	2" - 12"	5" - 16"	1 ¼" - 1 ¾"	4" - 12"	17
STONE	2 ½" - 14"	4" - 22"	1 ¼" - 2 %"	4" - 12"	18
	1 ½" - 10"	4" - 16 ½"	1" - 2 %"	4" - 12"	19
	2" - 14"	2" - 14"	1" - 2 %"	3" - 12"	20
	2" - 12"	2" - 12"	1 ½" - 3 ½"	4" - 9 ¼"	20

	HEIGHT	LENGTH	THICKNESS	CORNER RETURNS	PAGE #
LARGE FORMAT					21-24
CAST-FIT® 8" × 16"	7 %"	15 %"	1 ½"	3 %", 9 %"	23
CAST-FIT 12" × 24"	11 %"	23 %"	1 1⁄2"	3 %", 11 %"	23
TEXTURED CAST-FIT® 12" × 24"	11 5%"	23 ¾"	1 ½"	3 %", 11 %"	24
LEDGE					25-37
COUNTRY LEDGESTONE	1 ½" - 6 ½"	4 ¼" - 22"	1 1⁄8" - 2 ¾"	4" - 12"	27-29
DEL MARE LEDGESTONE®	1" - 9 ¼"	4 ½" - 16"	3⁄4" - 1 3⁄4"	4" - 12"	30
DRYSTACK LEDGESTONE PANEL	6"	20", 24"	1" - 2 ½"	4 ¼", 8 ¼", 12 ¼"	30
HEWN STONE™ 308	3"	8"	1 ½"	3", 7"	31
HEWN STONE 314	3"	14"	1 ½"	3", 7"	31
HEWN STONE 514	5"	14"	1 1⁄2"	3", 10"	31
HEWN STONE 522	5"	22"	1 ½"	3", 10"	31
HEWN STONE 822	8"	22"	1 ½"	3", 10"	31
PRO-FIT® LEDGESTONE	4"	8", 12", 20"	1/2" - 1 1/2"	4", 8", 12"	32
PRO-FIT ALPINE LEDGESTONE	4"	8", 12", 20"	3⁄4" - 2 1⁄4"	4", 8", 12"	33-34
PRO-FIT MODERA™ LEDGESTONE	4"	8", 12", 20"	³ ⁄4", 1 ½", 1 ³ ⁄4"	4", 8", 12"	35
PRO-FIT TERRAIN™ LEDGESTONE	4"	8", 12", 20"	³ ⁄4", 1 ½", 1 ³ ⁄4"	4", 8", 12"	36
SOUTHERN LEDGESTONE	1⁄2" - 6"	4" - 20"	1" - 2 %"	4" - 12"	37

WARRANTY

50-Year Transferable Express Limited Warranty*

Cultured Stone[®] architectural stone veneer products carry a 50-year transferable express limited warranty subject to the terms of the warranty. The warranty is limited, in manufacturer's sole discretion, to either (i) repair or replacement of covered, nonconforming products or (ii) a refund of the price paid for such products. Labor costs for removal or installation of such products are not covered under the warranty. The warranty may be transferred to subsequent purchasers of the applicable home or building subject to the transferability and coverage terms set forth within the warranty. Complete warranty information is available on request.

* See actual warranty at CulturedStone.com. Overhead, horizontal or sloped applications are not included in our building code evaluation reports or acceptances. These applications often require special approval/inspections by local building inspectors. Contact your architect or engineer for assistance with designing these installations.

INSTALLATION

Cultured Stone veneer can be used on most structurally sound wall surfaces. Its lightweight and quick adhesion allows for fast, easy installation without additional footings or wall ties. Each piece of Cultured Stone veneer is applied individually with Type N or Type S mortar and attaches permanently to the wall surface.

Be sure to read the full, detailed Cultured Stone installation instructions. Get a copy from your Cultured Stone dealer at CulturedStone.com or by calling (800) 255-1727.

The National Concrete Masonry Association offers a wealth of information at ncma.org.

MAINTENANCE

Cultured Stone and Cultured Brick veneers are virtually maintenance-free. If required, lightly wash to remove dust or dirt. Do not sandblast or wash with acid. abrasives or high-pressure water. Damaged or graffitimarred stones can be removed and replaced with matching materials.

TECHNICAL DATA

Cultured Stone products are engineered to meet or exceed the specifications set by building code officials.

Unit Weight

Approximately 8–12 lbs/ft² (39–58 kg/m²) but not more than 15 lbs/ft² (72 kg/m²).

Thickness

Thickness averages 1 ³/₄". May vary depending on choice of texture.

Colorfast

Colors become an integral part of the stone during casting. Existing applications show no undesirable change in color after years of weathering.

Noncombustible/Surface Burning Characteristics

UL tested and listed. Cultured Stone products tested out with zero flame spread and zero smoke development.

Technical Support

Complete copies of Cultured Stone research reports, approvals, tests, listings or acceptances conducted by independent testing agencies are available on request. Cultured Stone products meet or exceed all ICC-ES Acceptance Criteria #51 requirements for precase stone veneer.

Other manufacturers who claim to produce equivalent products should be asked to provide documentation of claims.





PROTECTING OUR SURROUNDINGS

We strive to meet today's building needs without compromising the future. Cultured Stone veneers are designed to not only beautify spaces but also take care of our shared environment along the way. To that end, our closed-loop recycling system allows us to reuse water during manufacturing, which proves especially important in California's drought-prone environment. Cultured Stone veneer products contain an average of 58% recycled content.

COUNTRY LEDGESTONE / Aspen







Underwriters Laboratories

FROM COAST TO COAST (AND EVERYWHERE IN BETWEEN)

While the heart of Cultured Stone operations can be found in Roswell, Georgia, the skilled hands that craft our work can be found in our two plants. Strategic locations in Napa, California, and Chester, South Carolina, have allowed us to create one of the largest distribution footprints in the U.S. and Canada and globally into Europe, Asia and Australia. For the builders who rely on easy access to our materials, this convenient presence provides an invaluable resource. Masters at both plants make it possible for Cultured Stone to offer quality stone products that are proudly made in the U.S.



WE PUT OUR MASTERS' STAMP ON EVERY STONE

From cast to model, the entire Cultured Stone veneer production process is very much hands-on — down to the trademark C.S.V.[®] (Cultured Stone Veneer) stamp that has been hand-applied to each and every stone we craft since 1962. Only genuine Cultured Stone products have a C.S.V. indicia embossed on the edge, guaranteeing that you're getting the original, proven and preferred brand. After all, a master's touch is all in the detail.





SHARE HOW YOU PUT A STAMP ON YOUR SURROUNDINGS

We'd love to see how you bring environments to life with Cultured Stone. We might even request to share them with our partners, on our website, or among the Realized features throughout this book. Please upload your favorite photos and project details at **CulturedStone.com/realized**.



AWAKEN YOUR SURROUNDINGS™

Explore the endless possibilities of building with Cultured Stone veneer products by visiting our website at **CulturedStone.com**. For more detailed information, please call (800) 255-1727. For continual inspiration, follow us on social.



SIDING & ACCESSORIES TRIM & MOULDINGS OUTDOOR LIVING ROOFING STONE WINDOWS



THE PRODUCTS TO DO EVERYTHING. THE POWER TO DO EVEN MORE.

We're answering "what ifs" on a whole new level-from the solutions we create to the dreams we build. We have the tools and technology to tell design stories on a bigger scale and on a more personal level. There are no limits to how far we innovate, how deeply we express, how strongly we commit and how boldly we go. Together let's Be Boundless™.







culturedstone.com | 800-255-1727

 \mathbb{D}